Networkable Paperless Data Acquisition System



- ✓ 6 or 12 Universal Inputs
- Up to 4 Pulse/Frequency Inputs
- 6 or 12 Relay Outputs
- Networkable Using Standard Ethernet Port
- 21 CFR Part 11
- ✓ 24V Transmitter Power Supply
- NEMA 4 (IP65) Compliant
- Locking Media Access Door
- Onboard Media Drives:
 - CompactFlash[™]
 - USB (Memory Stick, External Drive, etc.)
 - Smart Digital (SD)
- Touch Screen Control
- Direct on Screen Chart Annotation with Integral Stylus
- Infrared Port
- Built in OPC Server
- Built in E-mail Client
- Shallow Installation Depth 165 mm (6.5")

Benefits

- Maximum Flexibility Achieved with Universal Inputs
- Input Pulse Signals Directly from Flow Meters
- Relay Outputs for Control or Activating Alarms
- Accessible via LAN or WEB
- Reduce Cost and Complexity by Providing Transmitter Power Supply



RD8312 shown smaller than actual size.


- No Additional Equipment Needed for Harsh Environments
- Media and Data Can Be Locked and Secured
- Flexibility of Multiple Media Drives
- Intuitive Icon Driven Touch Screen
- Write Notes and Comments Directly on Chart for Permanent Storage with Data
- Remote Control Wirelessly
- Seamlessly Interfaces with Third Packages Using OPC Standard
- Send Alarm, Instantaneous Data or Information Anywhere with E-Mail
- Shallow Depth Allows the Use of Economical and Enclosures for Installation

Locking media access door closed.



paperless recording system available. It incorporates the latest in measurement, communication, interface and processing technologies to deliver unmatched performance for your data acquisition application. The RD8300 series utilizes a high contrast 142 mm (5.6") color Active Matrix TFT LCD display with a rugged touch screen. Use a finger or the onboard stylus, if you prefer, to perform data entry and system navigation. The front panel is also fully compliant to IP65 for use in dusty or wet areas. An intuitive icon driven menu system guides the user through easy to follow setup and control screens. The display builder feature makes setting up custom screens extremely simple. Design up to 50 custom displays containing various combinations of indicator types such as horizontal and vertical bar graphs, large and small digital indicators and horizontal or vertical trends. On-screen help is available throughout the menu system to assist you during setup and use.

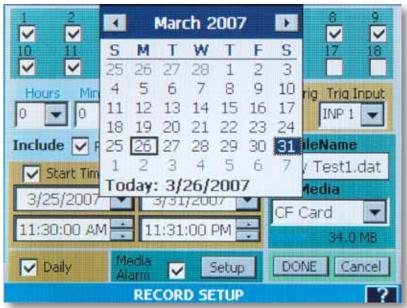
The RD8300 is the most advanced



When it comes to storing data, the RD8300 is extremely flexible. Data can be stored to the non-volatile internal flash RAM or any of the available storage drives including CompactFlashTM and USB provided there is media present.

Programmable record start and stop times allow the user to start and stop recording at predetermined intervals. Data may also be stored to a remote PC via Ethernet using the optional Exhibitor Software. In addition, the built in OPC Server allows any OPC compliant software client to connect to, communicate with and retrieve data. The RD8300 utilizes many layers of security to protect the integrity of your stored data. All data is stored in an encrypted binary format which prevents data tampering and maximizes compression. The front access media door is lockable to prevent unauthorized access to the internal removable storage media. There are 3 levels of password protection to prevent unauthorized entry into critical recorder function menus. To ensure that data files are completely error free the RD8300 has a built-in rechargeable Nickel Metal Hydride battery backup system that constantly monitors the incoming power source. In the event of a power loss or power dip, the RD8300 seamlessly switches over to the internal power and begins a safe and controlled system shutdown. When power is restored the recorder immediately returns to the last state of operation. This guarantees that data files will never be corrupted by unexpected power conditions.


Recording Data





OMEGACARE[™] extended warranty program is available for models shown on this page. Ask your sales representative for full details when placing an order. OMEGACARE[™] covers parts, labor and equivalent loaners.

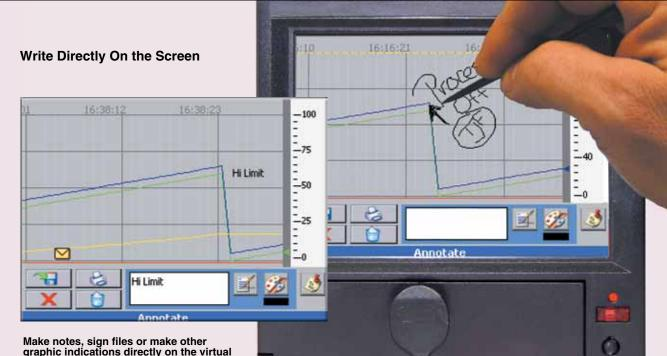
Removable Media Types



USB Memory Stick

S

Calendar



Make notes, sign files or make other graphic indications directly on the virtual chart in your own handwriting, or use the built-in keyboard to type messages on the screen. Your notes are stored within the data file directory for future review.

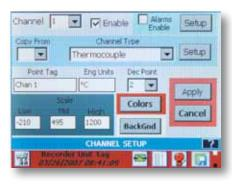
The innate feature of handwriting notes and comments on the chart of paper recorders had been lost with the onset of video graphic recorders until the arrival of the RD8300. Using the high-resolution touch screen interface and the integral stylus you can once again make notes or comments directly on the chart. This on-screen annotation is stored within the data file directory and can be recalled and displayed on the recorder or in Exhibitor Software.

Calculator		× 54	Seconds Chan 2 Seconds Chan 2
Clear	3	off I	
7 8	9 / 1	~2	
4 5	0 × z	19	
1 2		21 /21	

Calculator

Powerful Math Package

The onboard math package is extremely powerful. It allows the user to input complex polynomial equations using constants, custom functions and variable inputs obtained from live channels. The resultant information can be displayed and recorded as a real time channel. Using the intuitive calculated channel setup menu the user enters in the formula and can perform a test to make sure the formula is accurate.



Play unique sound files for each alarm by simply selecting the file you want to play when you set up the alarm.

Unique Sounds

Unique .wav files may be uploaded and played through the internal speaker to alert of specific types of alarms. Use any wav file, even customize vour own spoken word announcements. In areas where there is a high level of ambient noise the alarm .wav files can be output to a P.A. system or amplified speakers via the rear mounted audio connector. Each alarm setpoint can have a unique sound file associated with it. In the alarm setup menu simply select the .wav file you want to play when the alarm is active.

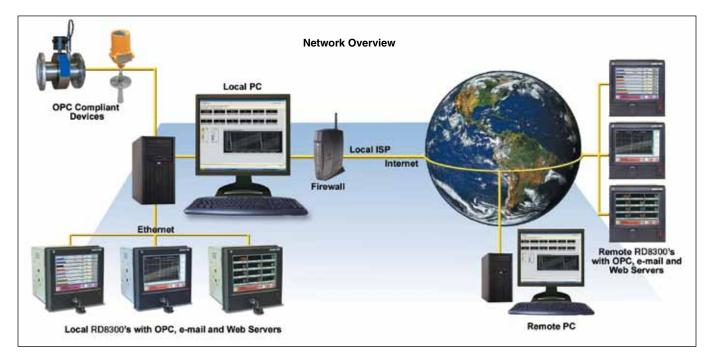
Remote Control

The remote control feature extends the graphic user interface of the RD8300 Series directly onto your local PC. Use remote control and your desktop PC's mouse and keyboard to view real time data. change settings, start and stop recording or virtually anything else you can do with the recorders touch screen. Across the plant or across the planet, remote control empowers you with virtual presence. Using the record setup menu, the user can select which channels to record, the sample storage rate, whether to record alarms and/or events, and the start/stop time and date for the record session. The location of the data file is selected in this menu along with the data file name. The user can also configure the unit to start or stop recording on an alarm level or an externally triggered input.

Media Storage Locations

Front Accessible (Lockable): CompactFlash™, USB host (for memory stick) Rear Accessible: USB host, Ethernet

Internal: 512 MB standard (larger sizes available)



Exhibitor Software Network Overview

Exhibitor Software is an extremely powerful set of tools that compliments the RD8300 and other OPC compliant devices. Incorporating functions to simplify data management via searching, reviewing, printing, or exporting historic data, Exhibitor Software allows real-time monitoring and recording independently as well, while historic recording is not affected. Also featured is the OPC Client which enables the user to build custom screens selecting various display elements and data from multiple OPC Servers, including devices other than RD8300's. (Windows[™] XP/2000 Compatible).

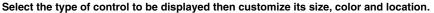
Customizable Real-Time View

Use Exhibitors design page features to create custom real time display projects that can be saved and recalled with a click of the mouse. Create bar graphs, digital panel meters, thermometers or trend screens from live data coming from any RD8300 or other **ÖPC** compliant device accessible on the network. Using the OPC device manager, Exhibitor allows you to connect to OPC servers anywhere there is a network connection. A user definable list of data is then accessible by the design page, where customized real-time displays are built using the user friendly graphic user interface. To place items, simply point, clicks, and drags. Save your project for future use and the next time it is opened all servers are automatically connected and data will begin displaying immediately. Go one step further, and record real time data to your PC.



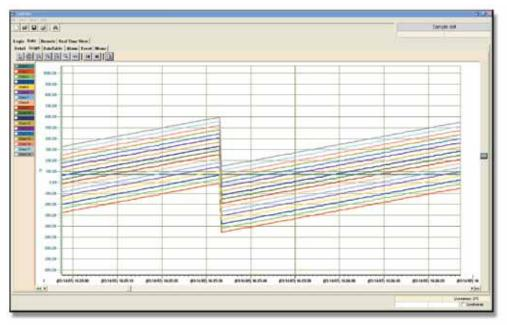
Real Time Screen





Graphical Review

The composite graphical view can display all inputs and calculated data from a particular recording session. The user is able to manipulate the graph to make it easy to see interaction between recorded channels, turn channels off and on, change color schemes, expand, compress, zoom, and print. Individual channels can be displayed for detailed analysis. There is a summary function for the individual channels which provides minimum, maximum, averages and time and date for the records. The same analysis tools used for the multi-channel graph are used to scroll through data, zoom, review and expand the single channel graphs.



Graphical Review Chart



Tabular Data Screen

Tabular Data Review

The data table view displays recorded data in tabular format. All recorded information within a file can be viewed or deselected along with time stamps. Using the one click export feature, the table can be exported to Excel[™] in its entirety or in portions. The data table and graph can be synchronized so that they are interactive during analysis of records. Double clicking a value in the data table will automatically bring you to the graph page with that value and time highlighted. Move the cursor over the point and detailed information is provided. Also available are separate alarm, event, and memo review screens. Memo review lists all on-screen annotations in a record.

Specifications

Input Resolution: 0.0015% of full scale, 16 bit unless otherwise stated

Input Impedance: >1 M Ω

Input Channels: 6 or 12 direct input plus 6 additional calculated channels Maximum Input: 50 Vdc

Isolation:

Channel to Channel: 350 Vdc or RMS AC

Channel to Chassis: 2000 Vdc or RMS AC

Isolation Category II: Pollution Degree 2

Measurement Rate: 10 times per second on all direct input channels Common Mode Noise Rejection:

>100 dB, 50/60 Hz, filter enabled Normal Mode Noise Rejection: >50 dB at 50/60 Hz, filter enabled

Math Functions: Fully programmable +, -, x, /, square root, sine, cosine, tangent, log, totalization, powers, averages, conditional logic; AND, NOT, OR, +, >, <, gated timers; can use live channels in calculation; can define 6 constants and 6 functions per channel

Analog Inputs

DC Voltage: ±125 mV, ±250 mV, ±500 mV, ±1.00V, ±3.0V, ±6.0V, ±12.0V, ±24.0V

Accuracy: Ranges to $1V \pm 0.06\%$, Ranges > $1V \pm 0.1\%$

DC Current: 4 to 20 mA, 0 to 20 mA, 10 to 50 mA

Accuracy: $\pm 0.15\%$ using external 50 Ω 0.1% ¼ watt shunt

Thermocouple (Per ITS90):

Resolution: 0.1°C, thermocouple burnout detection: automatic **Reference Junction Compensation Accuracy:** ±2.5°C (0 to 50°C) Data Storage Capacity: Data stored in non-volatile RAM and recorded automatically to:

Removable Media Types:

CompactFlash[™] or USB drive to 4 GB

Internal Media Type: SD card (secure digital) to 4 GB

File Types: Data files, alarm and event files, configuration files, language files, multiple files of different names on a single disk

Display

Type: Color CCFL backlit active matrix TFT liquid crystal display **Size:** 142 mm (5.6") diagonal

T/C Type Range (°C)	Accuracy (°C)	Range (°F)	Accuracy (°F)
J -210 to -100°C	±2.5°C	-340 to -150°F	±5°F
-100 to 1200°C	±1.5°C	-150 to 2190°F	±3°F
K -270 to -100°C	±2.5°C	-450 to -150°F	±5°F
-100 to 1372°C	±1.5°C	-150 to 250°F	±3°F
T -270 to -100°C	±2.5°C	-450 to -150°F	±5°F
-100 to 400°C	±1.5°C	-150 to 750°F	±3°F
E -270 to -100°C	±2.5°C	-450 to -150°F	±5°F
-100 to 1000°C	±1.5°C	-150 to 1832°F	±3°F
N -270 to -100°C	±2.5°C	-450 to -150°F	±5°F
-100 to 1300°C	±1.5°C	-150 to 2372°F	±3°F
S -50 to 1768°C	±3°C	-58 to 3200°F	±6°F
B 0 to 1820°C	±4°C	32 to 3300°F	±7°F

RTD

Base Accuracy: 0.2% or 0.5°C (1°F)

Resolution: 0.1°C, 2 or 3 wire connection; cable compensation to +50 Ω , open and short circuit detection **Resolution:** 320 W x 240 H pixels **Interface:** Resistive analog touch screen control

Display Builder: Allows user to create custom displays

RTD Type	Range (°C)	Range (°F)
100 Ω Plt 385	-220 to 85°C	-364 to 1560°F
100 Ω Plt 392	-180 to 820°C	-292 to 1500°F
200 Ω Plt 385	-220 to 400°C	-364 to 750°F
200 Ω Plt 392	-180 to 400°C	-292 to 750°F
100 Ω Ni	-70 to 300°C	-94 to 570°F
120 Ω Ni	-70 to 300°C	-94 to 570°F
1000 Ω Ni	-60 to 209°C	-76 to 408°F
10 Ω Cu	-70 to 170°C	-94 to 338°F*

* 0.5% ±0.5°C

Frequency Inputs (2 or 4 Channels):

Range: 0 to 5000 Hz all channels, 0 to 10,000 Hz 1 channel

Accuracy: 0.005% ±1 digit

Recording

Recording Rates: User programmable from 10 samples per second to 1 sample every 24 hours

Data Format: Proprietary encrypted format, user file naming

Display Modes: Graphic trending (vertical or horizontal), bar graphs (vertical or horizontal), digital meter (large or small), alphanumeric alarm and event log

Virtual Chart Speed: Programmable from 10 mm/hr to 10,000 mm/hr (0.5 inch/hour to 600 inches/hour)

Display Windows: Time/date, graphics (bars, large digital, trends) disk status, system status, menu button bar, unit identification, alarms/events

Communications

Network: 10/100 Base T Ethernet per 802.3, RJ45 connection

Servers: Webserver supports http and ftp protocols, OPC Modbus over ethernet server Serial: Isolated RS485/RS232

Modbus® interface (option)

Power

Requirements: 100 to 240 Vac, 50/60 Hz; 35 VA max optional ±15%

Power Fail Protection:

Programmed parameters stored in non-memory; clock battery backed; internal battery backup provides shutdown and the ability to survive brownouts and short blackouts seconds)

Power Output: Optional isolated 24 Vdc @ 120 mA output

Input/Output

Digital I/O: 6 or 12 relay outputs, form A (normally open SPST contacts) rated at 200 Vdc @ 0.5 A max, 2 digital control inputs +5 to +12 Vdc @ 20 mA (optional), control inputs may be used for record start/stop, alarm acknowledge and channel reset functions

Safety and Environmental Operating Range:

Protection: IP65 when mounted in panel

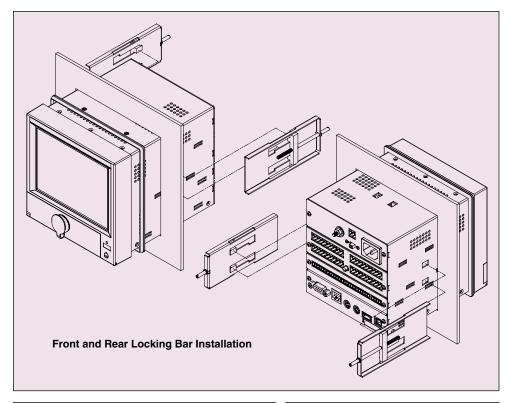
Safety: Meets the requirements accordance of EN61010-1 when installed in accordance with the instructions in the manual

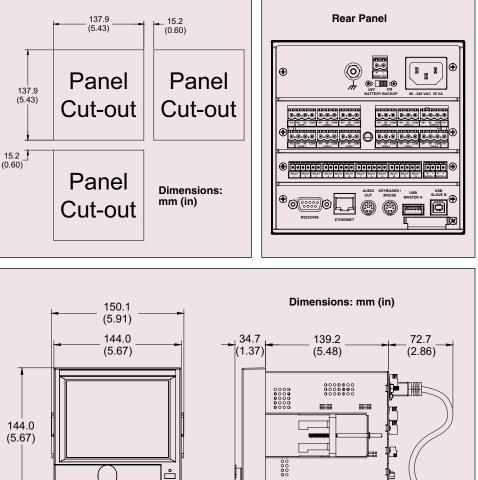
UL and cUL: Pending EMC: Meets the requirements of EN61326.2003 and CE directive 89/336/EEC

Weight: Approximately 3.17 kg (7 lb)

Standard Features

- 142 mm (5.6") color QVGA TFT LCD display with touch screen and integral stylus
- CompactFlash[™] drive (front), USB thumb drive port (front)
- USB master (rear), USB slave (rear), Internal memory
- Mouse/keyboard connection (rear)
- Audio: line in, line out, microphone (rear)
- RJ45 ethernet port (rear)
- NEMA 4 (IP65) front bezel with locking media drive door





Ð

Model No.	Description	
RD8306	6 universal inputs, 6 math channels, 100/240 Vac, 512 MB internal memory	
RD8306-DC	6 universal inputs, 6 math channels, 12 to 24 Vdc, 512 MB internal memory	
RD8306-ST	6 universal inputs, 6 math channels, 100/240 Vac w/screw terminals, 512 MB internal memory	
RD8306-R6	6 universal inputs, 6 math channels, 100/240 Vac, 512 MB internal memory, 6 form A relay, 0.5 A @ 200 Vdc, 2 control inputs	
RD8306-R12	6 universal inputs, 6 math channels, 100/240 Vac, 512 MB internal memory, 12 form A relay, 0.5 A @ 200 Vdc, 2 control inputs	
RD8306-C24	6 universal inputs, 6 math channels, 100/240 Vac, 512 MB internal memory, RS232/485 serial communication	
RD8306-XP	6 universal inputs, 6 math channels, 100/240 Vac, 512 MB internal memory, 24 Vdc, 120 mA transmitter power supply	
RD8306-2GB	6 universal inputs, 6 math channels, 100/240 Vac, 2 GB internal memory	
RD8306-2GB-R12-C24-XP	6 universal inputs, 6 math channels, 100/240 Vac, 2 GB internal memory, 12 form A relay, 0.5 A @ 200 Vdc, 2 control inputs, RS232/485 serial communication, 24 Vdc 120 mA transmitter power supply	
RD8312	12 universal inputs, 6 math channels, 100/240 Vac, 512 MB internal memory	
RD8312-DC	12 universal inputs, 6 math channels, 12 to 24 Vdc, 512 MB internal memory	
RD8312-ST	12 universal inputs, 6 math channels, 100/240 Vac with screw terminals, 512 MB internal memory	
RD8312-R6	12 universal inputs, 6 math channels, 100/240 Vac, 512 MB internal memory, 6 form A relay, 0.5 A @ 200 Vdc, 2 control inputs	
RD8312-R12	12 universal inputs, 6 math channels, 100/240 Vac, 512 MB internal memory, 12 form A relay, 0.5 A @ 200 Vdc, 2 control inputs	
RD8312-C24	12 universal inputs, 6 math channels, 100/240 Vac, 512 MB internal memory, RS232/485 serial communication	
RD8312-XP	12 universal inputs, 6 math channels, 100/240 Vac, 512 MB internal memory, 24 Vdc, 120 mA transmitter power supply	
RD8312-2GB	12 universal inputs, 6 math channels, 100/240 Vac, 2 GB internal memory	
RD8312-2GB-R12-C24-XP	12 universal inputs, 6 math channels, 100/240 Vac, 2GB internal memory, 12 form A relay, 0.5 A @ 200 Vdc, 2 control inputs, RS232/485 serial communication, 24 Vdc, 120 mA transmitter power supply	
Options (Field Installable)		
Model No.	Description	
RD8300-6CH	6 channel adder module with connectors	
RD8300-R6	6 form A relay output module with connectors	
RD8300-R12	12 form A relay output with connectors	
RD8300-XP	24 Vdc transmitter power supply module with connector	
A		
RD8300-SW	Windows® XP/Vista compatible software program	
RD8300-SW RD8300-SE-21CFR11*	Compliant Windows XP/Vista Compatible Software	
RD8300-SW RD8300-SE-21CFR11* RD8300-21CFR-CS	Compliant Windows XP/Vista Compatible Software 21CFR p.11 compliance statement	
RD8300-SW RD8300-SE-21CFR11* RD8300-21CFR-CS RD8300-21CFR-CDP	Compliant Windows XP/Vista Compatible Software 21CFR p.11 compliance statement 21CFR p.11 compliance documentation package	
RD8300-SW RD8300-SE-21CFR11* RD8300-21CFR-CS RD8300-21CFR-CDP RD8300-NIST [†]	Compliant Windows XP/Vista Compatible Software 21CFR p.11 compliance statement 21CFR p.11 compliance documentation package NIST traceable certificate of calibration with documentation	
RD8300-SW RD8300-SE-21CFR11* RD8300-21CFR-CS RD8300-21CFR-CDP RD8300-NIST [†] RD8300-S0OHM	Compliant Windows XP/Vista Compatible Software 21CFR p.11 compliance statement 21CFR p.11 compliance documentation package NIST traceable certificate of calibration with documentation 50 Ω external shunt resistor 0.1% accuracy	
RD8300-SW RD8300-SE-21CFR11* RD8300-21CFR-CS RD8300-21CFR-CDP RD8300-NIST† RD8300-S0OHM RD8300-NYLONCC	Compliant Windows XP/Vista Compatible Software 21CFR p.11 compliance statement 21CFR p.11 compliance documentation package NIST traceable certificate of calibration with documentation 50 Ω external shunt resistor 0.1% accuracy Padded nylon carrying case with shoulder strap	
RD8300-SW RD8300-SE-21CFR11* RD8300-21CFR-CS RD8300-21CFR-CDP RD8300-NIST [†] RD8300-S0OHM RD8300-NYLONCC RD8300-CFCR	Compliant Windows XP/Vista Compatible Software 21CFR p.11 compliance statement 21CFR p.11 compliance documentation package NIST traceable certificate of calibration with documentation 50 Ω external shunt resistor 0.1% accuracy Padded nylon carrying case with shoulder strap Compact flash card reader for USB connection	
RD8300-SW RD8300-SE-21CFR11* RD8300-21CFR-CS RD8300-21CFR-CDP RD8300-NIST [†] RD8300-NIST [†] RD8300-S0OHM RD8300-NYLONCC RD8300-CFCR RD8300-AUDIOSPLITTER	Compliant Windows XP/Vista Compatible Software 21CFR p.11 compliance statement 21CFR p.11 compliance documentation package NIST traceable certificate of calibration with documentation 50 Ω external shunt resistor 0.1% accuracy Padded nylon carrying case with shoulder strap Compact flash card reader for USB connection Splitter for audio port (includes cable)	
RD8300-SW RD8300-SE-21CFR11* RD8300-21CFR-CS RD8300-21CFR-CDP RD8300-NIST [†] RD8300-S0OHM RD8300-S0OHM RD8300-NYLONCC RD8300-CFCR RD8300-AUDIOSPLITTER RD8300-KEYSPLITTER	Compliant Windows XP/Vista Compatible Software 21CFR p.11 compliance statement 21CFR p.11 compliance documentation package NIST traceable certificate of calibration with documentation 50 Ω external shunt resistor 0.1% accuracy Padded nylon carrying case with shoulder strap Compact flash card reader for USB connection Splitter for audio port (includes cable) Splitter for keyboard and mouse port (includes cables)	
Accessories RD8300-SW RD8300-SE-21CFR11* RD8300-21CFR-CS RD8300-21CFR-CDP RD8300-NIST [†] RD8300-SOOHM RD8300-NYLONCC RD8300-CFCR RD8300-CFCR RD8300-CFCR RD8300-KEYSPLITTER RD8300-STYLUS RD8300-STYLUS	Compliant Windows XP/Vista Compatible Software 21CFR p.11 compliance statement 21CFR p.11 compliance documentation package NIST traceable certificate of calibration with documentation 50 Ω external shunt resistor 0.1% accuracy Padded nylon carrying case with shoulder strap Compact flash card reader for USB connection Splitter for audio port (includes cable) Splitter for keyboard and mouse port (includes cables) 3 pack of stylus	
RD8300-SW RD8300-SE-21CFR11* RD8300-21CFR-CS RD8300-21CFR-CDP RD8300-NIST [†] RD8300-S0OHM RD8300-NYLONCC RD8300-CFCR RD8300-CFCR RD8300-AUDIOSPLITTER RD8300-KEYSPLITTER RD8300-KEYS	Compliant Windows XP/Vista Compatible Software 21CFR p.11 compliance statement 21CFR p.11 compliance documentation package NIST traceable certificate of calibration with documentation 50 Ω external shunt resistor 0.1% accuracy Padded nylon carrying case with shoulder strap Compact flash card reader for USB connection Splitter for audio port (includes cable) Splitter for keyboard and mouse port (includes cables) 3 pack of stylus Replacement media flap key (pair)	
RD8300-SW RD8300-SE-21CFR11* RD8300-21CFR-CS RD8300-21CFR-CDP RD8300-NIST [†] RD8300-S0OHM RD8300-SOOHM RD8300-CFCR RD8300-CFCR RD8300-CFCR RD8300-CFCR RD8300-STYLUS RD8300-STYLUS RD8300-STYLUS RD8300-256MBCF	Compliant Windows XP/Vista Compatible Software 21CFR p.11 compliance statement 21CFR p.11 compliance documentation package NIST traceable certificate of calibration with documentation 50 Ω external shunt resistor 0.1% accuracy Padded nylon carrying case with shoulder strap Compact flash card reader for USB connection Splitter for audio port (includes cable) Splitter for keyboard and mouse port (includes cables) 3 pack of stylus Replacement media flap key (pair) 256 MB compact flash card	
RD8300-SW RD8300-SE-21CFR11* RD8300-21CFR-CS RD8300-21CFR-CDP RD8300-NIST [†] RD8300-S0OHM RD8300-NYLONCC RD8300-CFCR RD8300-CFCR RD8300-AUDIOSPLITTER RD8300-KEYSPLITTER RD8300-KEYS	Compliant Windows XP/Vista Compatible Software 21CFR p.11 compliance statement 21CFR p.11 compliance documentation package NIST traceable certificate of calibration with documentation 50 Ω external shunt resistor 0.1% accuracy Padded nylon carrying case with shoulder strap Compact flash card reader for USB connection Splitter for audio port (includes cable) Splitter for keyboard and mouse port (includes cables) 3 pack of stylus Replacement media flap key (pair)	

Comes complete with operator's manual. * For FDA21CFR11 Compliant Firmware add suffix "-21CFR11" to model number for an additional cost. Ordering Examples: RD8306-ST, 6 universal inputs, 6 math channels, 100/240 Vac with screw terminals, 512 MB internal memory. OCW-3, OMEGACARE™ extends standard 2-year warranty to a total of 5 years . RD8312-R12, 12 universal inputs, 12 form A relay.