
# ROTARY ACTUATORS—PNEUMATIC, FLANGE MOUNTABLE DRF **DIRECTCONNECT™ SERIES**

#### **DRF Series**

- Rotary Motion Actuator— **Precision End Stop Position** and Zero Backlash
- Adjustable Rotation with a Maximum of 180° Full Rotation
- Repeatability ±0.02° of Rotation
- Highly Configurable Modular Automation, Exclusive DirectConnect Technology
- Multiple Mounting Locations— Tapped and Through the Flange on Top and Bottom Surfaces
- Up to 5 Million Cycles in Typical Application, Up to 10 Million with Maintenance
- Temperature Operating Range -35 to 80°C (-30 to 180°F)
- Double Acting Air Cylinder
- System Requires 3 to 7 bar (40 to 100 psi) Dry Filtered (40 Micron or Better) Air Supply
- Accessory Equipment Required— 4-Way, 2 Position Pneumatic **Direction Control Valve**



# PRODUCT FEATURES

#### **Sensor Mounting Slots**

Standard mounting slots for Magneto Resistive Sensors magnet mounted in piston standard (sensors sold separately).

#### **Extremely** Rugged Design

Pinion is supported with upper and lower sealed ball bearings.

#### **End Stop Deceleration** (-A Option)

Shock absorbers decelerates load at end of stroke.

#### **Black Anodize Body**

The body and End Plates are Black anodized, steel parts are black oxide.

#### **Flange Mounting**

Turntable has DIRECTCONNECT mounting pattern

#### **One Piece Body**

One piece lightweight aircraft quality aluminum body.

#### **Dowel Holes**

Slip fit dowel pin holes in bottom body, and on turntable.

#### **Piston**

Made of Delrin® for extended life.

#### to actual size. **DIRECTCONNECT**

shown close

#### **Mounting Patterns**

Tapped and Dowel mounting surface on bottom of body and on turntable.

DRF-075M-90-A

# **Case Hardened**

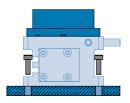
Rack and pinion are case hardened for wear and long life.

#### **Rotational Adjustments**

All rotational adjustments made from front face. Adjustments are locked with set screw on side.

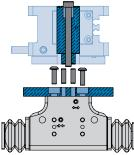
### **MOUNTING INFORMATION**

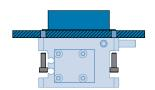
Rotaries can be mounted and operated in any orientation.



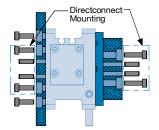
Mounting through bottom flange clearance holes into tapped holes in customer application.

**DIRECTCONNECT** Mounting: Gripper is mounted from the under side of Turntable with **Button Head screws and** slip fit dowels. Turntable is then mounted to rotary with one screw through the center of the pinion and two slip fit dowel pins.



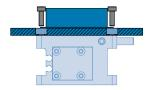


Mounting through top flange clearance holes into tapped holes in customer application.



Body mounts with screws and slip fit dowels from bottom. Payload is attached with screw and slip fit dowels.





Top mounting from underside of table using tapped holes in body top flange.

#### **SPECIFICATIONS**

PNEUMATIC SPECIFICATIONS

Pressure Operating Range: 3 to 7 bar

(40 to 100 psi)

**Cylinder Type:** Double acting

Dynamic Seals: Internally lubricated buna-N Valve Required to Operate: 4-way, 2-position

AIR QUALITY REQUIREMENTS Air Filtration: 40 micron or better

Air Lubrication: Not necessary\*

**Air Humidity:** Low moisture content (dry)

**Temperature Operating Range:** 

Buna-N Seals (Standard): -35 to 80°C

(-30 to 180°F)

With Shocks: 0 to 66°C (32 to 150°F)

**MAINTENANCE SPECIFICATIONS** 

**Expected Life:** 

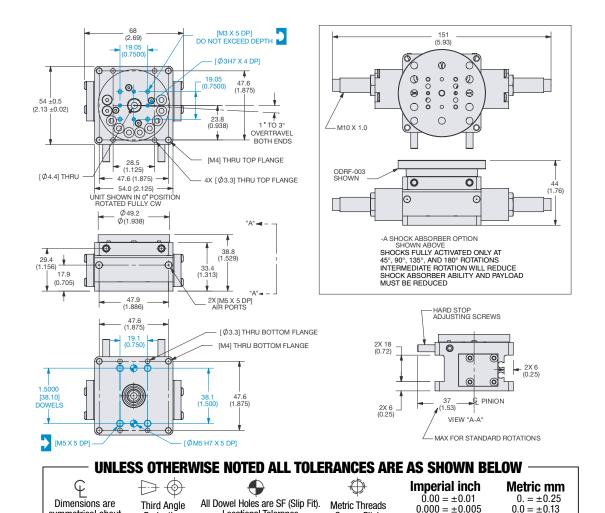
Normal Application: 5 million cycles With Preventative Maintenance:

10+ million cycles\* Field Repairable: Yes

Seal Repair Kits Available: Yes

\* Addition of lubrication will greatly increase service life.

## **DRF-075M**




Locational Tolerance

±0.0005" or [±0.013 mm]

Dimensions: mm (inch) DIRECTCONNECT™ dimensions shown in blue

symmetrical about

centerline



Projection

#### **SPECIFICATIONS**

Course Pitch

Maximum Payload with Shocks (-A): 0.45 kg (1 lb)
Maximum Payload without Shocks: 0.23 kg (0.5 lb)
Maximum Payload Inertia with Shocks (-A):

 $0.00 = \pm 0.013$ 

1.8 x 10<sup>-4</sup> N-m-sec<sup>2</sup> (0.0016 in-lb-sec<sup>2</sup>)

 $0.0000 = \pm 0.000$ 

**Maximum Payload Inertia without Shocks:** 9.0 x 10<sup>-5</sup> N-m-sec<sup>2</sup> (0.0008 in-lb-sec<sup>2</sup>)

**Maximum Torque @ 7 bar (100 psi):** 0.9 N-m (8.3 lb-in)

Maximum Rotation: 180°

Pitch Diameter of Pinion: 9.5 mm (0.375")
Weight with Shocks (-A Option): 0.34 kg (0.72 lb)

Weight without Shocks: 0.24 kg (0.54 lb)

**Weight without Shocks:** 0.24 kg (0.54 lb) **Pressure Range:** 3 to 7 bar (40 to 100 psi)

**Bore:** 19.1 mm (0.750")

**Displacement (180°):** 5.1 cm<sup>3</sup> (0.31 in<sup>3</sup>)

Actuation Time [180° @ 7 bar (100 psi)]: 0.38 sec (0.38 sec) Actuation Time [90° @ 7 bar (100 psi)]: 0.29 sec (0.29 sec)

Over Travel (Each End): 1 to 3°

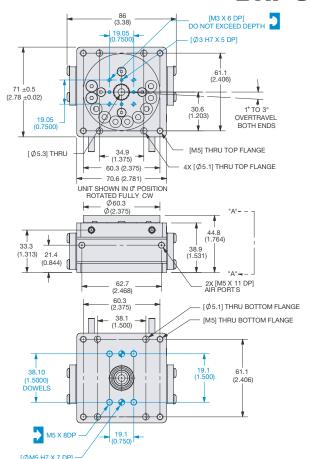
Temperature Range without Shocks: -35 to 82°C (-30 to 180°F) Temperature Range with Shocks (-A): 0 to 66°C (32 to 150°F)

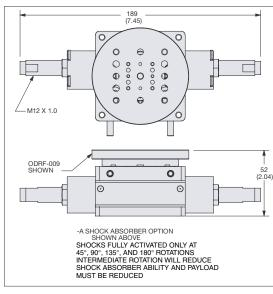
End Stop Adjustability (Each End): 23°

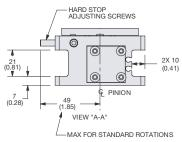
Repeatability: ±0.02°

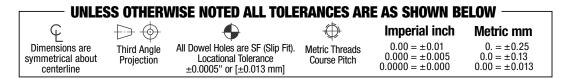
Valve Required to Actuate: 4-way, 2-position

# **DRF-094M**

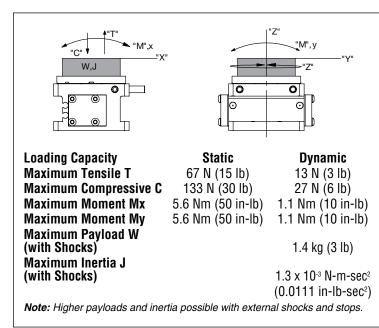








Dimensions: mm (inch)
DIRECTCONNECT™ dimensions shown in blue



#### **SPECIFICATIONS**

Maximum Payload with Shocks (-A): 1.4 kg (3 lb)
Maximum Payload without Shocks: 0.68 kg (1.5 lb)

Maximum Payload Inertia with Shocks (-A):

1.3 x 10<sup>-3</sup> N-m-sec<sup>2</sup> (0.0111 in-lb-sec<sup>2</sup>)

Maximum Payload Inertia without Shocks:

6.3 x 10<sup>-4</sup> N-m-sec<sup>2</sup> (0.0056 in-lb-sec<sup>2</sup>)

**Maximum Torque @ 7 bar (100 psi):** 1.9 N-m (17.3 lb-in)

Maximum Rotation: 180°

Pitch Diameter of Pinion: 12.7 mm (0.500")
Weight with Shocks (-A Option): 0.64 kg (1.4 lb)

Weight without Shocks: 0.50 kg (1.1 lb)

Pressure Range: 3 to 7 bar (40 to 100 psi)

Bore: 23.8 mm (0.938")

Displacement (180°): 9.0 cm<sup>3</sup> (0.55 in<sup>3</sup>)

**Actuation Time [180° @ 7 bar (100 psi)]:** 0.38 sec (0.38 sec) **Actuation Time [90° @ 7 bar (100 psi)]:** 0.29 sec (0.29 sec)

Over Travel (Each End): 1 to 3°

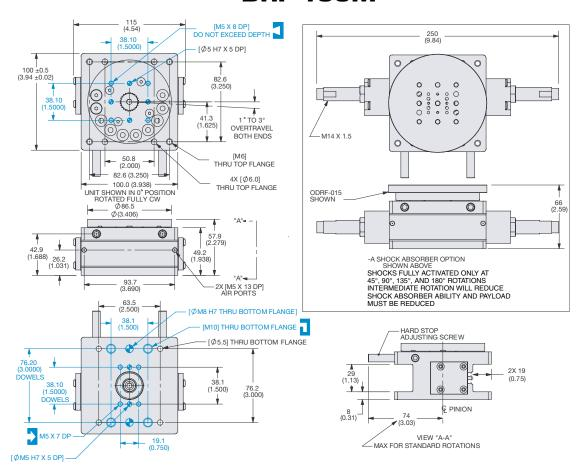
Temperature Range without Shocks: -35 to 82°C (-30 to 180°F) Temperature Range with Shocks (-A): 0 to 66°C (32 to 150°F)

End Stop Adjustability (Each End): 23°

Repeatability: ±0.02°

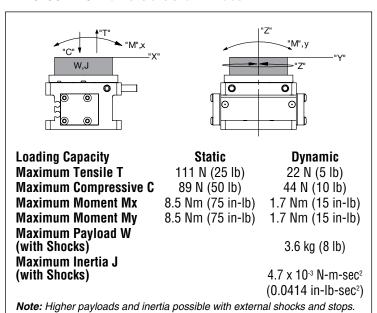
Valve Required to Actuate: 4-way, 2-position

## **DRF-106M**





Dimensions: mm (inch)
DIRECTCONNECT™ dimensions shown in blue



#### SPECIFICATIONS

Maximum Payload with Shocks (-A): 3.6 kg (8 lb) Maximum Payload without Shocks: 1.8 kg (4 lb) Maximum Payload Inertia with Shocks (-A):

4.7 x 10<sup>-3</sup> N-m-sec<sup>2</sup> (0.0414 in-lb-sec<sup>2</sup>)

**Maximum Payload Inertia without Shocks:** 2.3 x 10<sup>-5</sup> N-m-sec<sup>2</sup> (0.0207 in-lb-sec<sup>2</sup>)

**Maximum Torque @ 7 bar (100 psi):** 3.8 N-m (33.2 lb-in)

Maximum Rotation: 180°

Pitch Diameter of Pinion: 19.1 mm (0.750") Weight with Shocks (-A Option): 1.4 kg (3.1 lb)

Weight without Shocks: 1.1 kg (2.5 lb) **Pressure Range:** 3 to 7 bar (40 to 100 psi)

Bore: 27.0 mm (1.063")

**Displacement (180°):** 19.0 cm<sup>3</sup> (1.16 in<sup>3</sup>)

**Actuation Time [180° @ 7 bar (100 psi)]:** 0.60 sec (0.60 sec) **Actuation Time [90° @ 7 bar (100 psi)]:** 0.45 sec (0.45 sec)

Over Travel (Each End): 1 to 3°

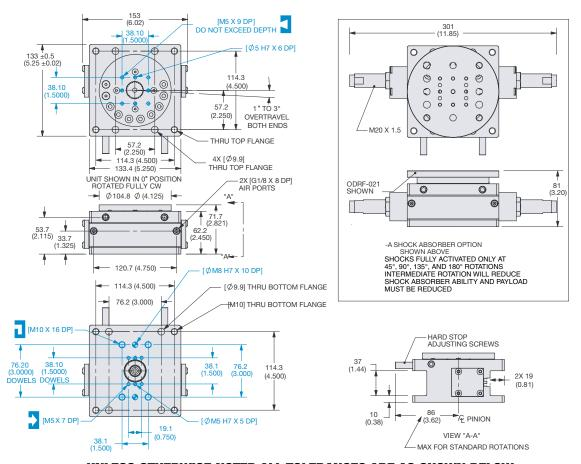
Temperature Range without Shocks: -35 to 82°C (-30 to 180°F) **Temperature Range with Shocks (-A):** 0 to 66°C (32 to 150°F)

End Stop Adjustability (Each End): 23°

Repeatability: ±0.02°

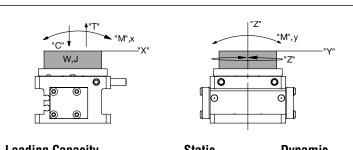
Valve Required to Actuate: 4-way, 2-position

# **DRF-131M**





Dimensions: mm (inch)
DIRECTCONNECT™ dimensions shown in blue



**Loading Capacity** Static **Dvnamic Maximum Tensile T** 222 N (50 lb) 44 N (10 lb) Maximum Compressive C 89 N (20 lb) 445 N (100 lb) **Maximum Moment Mx** 11.3 Nm (100 in-lb) 2.3 Nm (20 in-lb) **Maximum Moment My** 11.3 Nm (100 in-lb) 2.3 Nm (20 in-lb) Maximum Payload W (with Shocks) 6.8 kg (15 lb) Maximum Inertia J 1.1 x 10<sup>-2</sup> N-m-sec<sup>2</sup> (with Shocks)

Note: Higher payloads and inertia possible with external shocks and stops.

#### **SPECIFICATIONS**

Maximum Payload with Shocks (-A): 6.8 kg (15 lb) Maximum Payload without Shocks: 3.4 kg (7.5 lb) Maximum Payload Inertia with Shocks (-A): 1.1 x 10<sup>-2</sup> N-m-sec<sup>2</sup> (0.0970 in-lb-sec<sup>2</sup>)

Maximum Payload Inertia without Shocks:

5.5 x 10<sup>-3</sup> N-m-sec<sup>2</sup> (0.0485 in-lb-sec<sup>2</sup>)

**Maximum Torque @ 7 bar (100 psi):** 7.6 N-m (67.6 lb-in)

Maximum Rotation: 180°

Pitch Diameter of Pinion: 25.4 mm (1.000")
Weight with Shocks (-A Option): 3.1 kg (6.8 lb)

Weight without Shocks: 2.9 kg (6.3 lb) Pressure Range: 3 to 7 bar (40 to 100 psi)

Bore: 33.4 mm (1.313")

**Displacement (180°):** 34.6 cm<sup>3</sup> (2.11 in<sup>3</sup>)

**Actuation Time [180° @ 7 bar (100 psi)]:** 0.87 sec (0.87 sec) **Actuation Time [90° @ 7 bar (100 psi)]:** 0.68 sec (0.68 sec)

Over Travel (Each End): 1 to 3°

Temperature Range without Shocks: -35 to 82°C (-30 to 180°F) Temperature Range with Shocks (-A): 0 to 66°C (32 to 150°F)

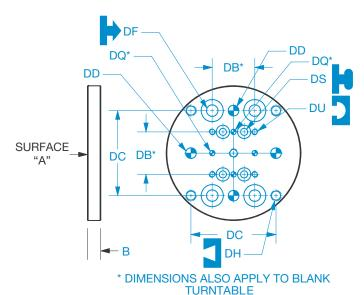
End Stop Adjustability (Each End): 23°

Repeatability: ±0.02°

Valve Required to Actuate: 4-way, 2-position

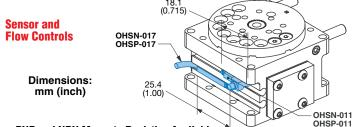
(0.0970 in-lb-sec<sup>2</sup>)

# DRF-075M, 094M, 106M



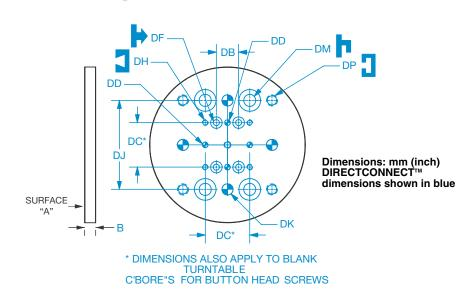
# Dimensions: mm (inch) DIRECTCONNECT Turntable

- DIRECTCONNECT Turntable, Easily Removed, Pin Located
- High Quality Aircraft Aluminum, Black Anodized Finish
- Mounts Through Pinion with One Screw and Two Dowels
- No Machining Required, DIRECTCONNECT Grippers Mount Directly
- 90° and 180° Orientations in Stock



- PNP and NPN Magneto Resistive Available
- Sensors Are Slot Mounted, No Mounting Kits Required
- Precision Rotary Adjustments Made from Face and Locked with Set Screws
- Tubing, Fittings and Additional Pneumatic Controls and Accessories Available, visit omega.com or Consult Sales

# **DRF-131M**



C'BORE FOR BUTTON HEAD SCREWS

# DIRECTCONNECT DIMENSIONS STANDARD MOUNTING PATTERN FOR ALL SIZES

9.5 mm
19.1 mm
38.1 mm
5 mm THRU
C'BORE FOR M5 BUTTON HEAD SCREW
M5 THRU
76.2 mm
10 mm THRU
C'BORE FOR 10 mm Button Head Screw
M10 THRU
3 H7 THRU
C'BORE FOR M3 BUTTON Head Screw
M3 THRU

#### **TURNTABLE PLATE DIAMETER AND THICKNESS "B"**

MODEL NO.	TURNTABLE NO.	THICKNESS mm (inch)	DIAMETER mm (inch)
DRF-075M	ODRF-002/004	5.9 (0.23)	60 ±0.8 (2.38 ±0.03)
DRF-094M	ODRF-008/010	7.1 (0.281)	76 ±0.8 (3.00 ±0.03)
DRF-106M	ODRF-014/016	7.9 (0.313)	102 ±0.8 (4.00 ±0.03)
DRF-131M	ODRF-020/022	9.5 (0.375)	133 ±0.8 (5.25 ±0.03)

To Order						
MODEL NO.	DEPTH mm (inch)	WIDTH mm (inch)	HEIGHT mm (inch)	MAX PAYLOAD Kg (lbs)	MAX ROTATION	WEIGHT Kg (lbs)
DRF-075M-90	54 (2.13)	69 (2.69)	37 (1.52)	0.23 (0.5)	90°	0.24 (0.54)
DRF-075M-180	54 (2.13)	69 (2.69)	37 (1.52)	0.23 (0.5)	180°	0.24 (0.54)
DRF-075M-90-A	54 (2.13)	151 (5.93)	37 (1.52)	0.45 (1)	90°	0.34 (0.72)
DRF-075M-180-A	54 (2.13)	151 (5.93)	37 (1.52)	0.45 (1)	180°	0.34 (0.72)
DRF-094M-90	71 (2.78)	86 (3.36)	49 (1.76)	0.68 (1.50)	90°	0.50 (1.10)
DRF-094M-180	71 (2.78)	86 (3.36)	49 (1.76)	0.68 (1.50)	180°	0.50 (1.10)
DRF-094M-90-A	71 (2.78)	189 (7.45)	49 (1.76)	1.4 (3.00)	90°	0.64 (1.40)
DRF-094M-180-A	71 (2.78)	189 (7.45)	49 (1.76)	1.4 (3.00)	180°	0.64 (1.40)
DRF-106M-90	100 (3.94)	115 (4.54)	58 (2.28)	1.8 (4.00)	90°	1.1 (2.50)
DRF-106M-180	100 (3.94)	115 (4.54)	58 (2.28)	1.8 (4.00)	180°	1.1 (2.50)
DRF-106M-90-A	100 (3.94)	250 (9.84)	58 (2.28)	3.6 (8.00)	90°	1.4 (3.10)
DRF-106M-180-A	100 (3.94)	250 (9.84)	58 (2.28)	3.6 (8.00)	180°	1.4 (3.10)
DRF-131M-90	133 (5.25)	153 (6.02)	72 (2.82)	3.4 (7.50)	90°	2.9 (6.30)
DRF-131M-180	133 (5.25)	153 (6.02)	72 (2.82)	3.4 (7.50)	180°	2.9 (6.30)
DRF-131M-90-A	133 (5.25)	301 (11.85)	72 (2.82)	6.8 (15.00)	90°	3.1 (6.80)
DRF-131M-180-A	133 (5.25)	301 (11.85)	72 (2.82)	6.8 (15.00)	180°	3.1 (6.80)

Ordering Example: DRF-075M-90-A, precision rotary actuator with 90° of rotation and built in shock absorber. Recommend accessories include 2 sensors and 2 pneumatic flow controls for each slide, along with a 4-way 2 position valve. DRF-075M models: actuation time [180° @ 7 bar (100 psi) 0.38 seconds], actuation time [90° @ 7 bar (100 psi) 0.29 seconds]. DRF-094M models: actuation time [180° @ 7 bar (100 psi) 0.38 seconds], actuation time [90° @ 7 bar (100 psi) 0.29 seconds]. DRF-106M models: actuation time [180° @ 7 bar (100 psi) 0.38 seconds], actuation time [90° @ 7 bar (100 psi) 0.29 seconds]. DRF-131M models: actuation time [180° @ 7 bar (100 psi) 0.38 seconds], actuation time [90° @ 7 Bar (100 psi) 0.29 seconds]. All models end stop adjustability 23°, over travel (each end) 1 to 3°. Detailed specification and CAD drawings available at omega.com.

Ac	ce	SS	ori	es

MODEL NO.	DESCRIPTION
SENSOR ACCESSORIES	
OHSP-011	PNP magneto resistive sensor 90° barrell with quick disconnect fitting
OHSN-011	NPN magneto resistive sensor 90° barrell with quick disconnect fitting
OHSP-017	PNP magneto resistive sensor short barrell with quick disconnect fitting
OHSN-017	NPN magneto resistive sensor short barrell with quick disconnect fitting
CABL-010	Quick disconnect cable 2 m (6.6') long
CABL-013	Quick disconnect cable 5 m (16') long
PNEUMATIC ACCESSORIES	
Pneumatic Tubing	Polyurethane tubing in multiple diameters and colors available, visit omega.com
Pneumatic Fittings	Rotary sizes 075M to 106M use M5 threads, 131M use 1/8G threads
Pneumatic Flow Controls	Adjustable flow control fittings and directional control valves, visit omega.com
MECHANICAL ACCESSORIES	
ODRF-002	Rotary size 075M blank turn table, machining required
ODRF-004	Rotary size 075, DirectConnect turntable metric, direct mounting for gripper, no machining necessary
ODRF-008	Rotary size 094M blank turn table, machining required
ODRF-010	Rotary size 094, DirectConnect turntable metric, direct mounting for gripper, no machining necessary
ODRF-014	Rotary size 106M blank turn table, machining required
ODRF-016	Rotary size 106M, DirectConnect turn table, direct mounting for grippers, no machining necessary
ODRF-020	Rotary size 131M blank turn table, machining required
ODRF-022	Rotary size 131M, DirectConnect turn table, direct mounting for grippers, no machining necessary
DMM Series	Aluminum extruded mounting stanchions for slides and thrusters, visit; omega.com